

# PowerPro™ EL300DSP Range

Single & Three Phase Options Static Inverter / CBS

# » EN50171

- » Lighting
- » Reliable



The PowerPro EL Ranges are Static Inverter Systems designed specifically for emergency lighting applications according to European BS EN50171 specification.

A highly versatile range, not only providing capacity up to 160kVA but also a comprehensive bespoke range of AC/DC Central Battery Units with nominally 24V, 48V, 50V and 110V options, allowing BPC to provide an all-inclusive selection of reliable and cost effective products to meet the most challenging of lighting applications.

- » Escape route lighting
- » Open area lighting
- » High risk task area lighting





## Who We Are

Founded in 1996, The British Power Conversion Company, based in Romsey, Hampshire, is an independently owned international corporation offering an established and effective range of power protection products and services to a broad spectrum of industries and sectors.

Over the past 20 years our business has evolved and we no longer just operate under the traditional fields of UPS Systems and Batteries. Our continued growth in manufacturing of Modular UPS, Static Emergency Lighting Systems, Long Runtime Inverters and Static Transfer Switches for critical applications has developed into a major part of our group. We are also actively developing PV (Solar) and associated products for Wind and Turbine Generators to address the major growth in the 'Renewable Energy' market.

The BPC Group has seen BPC Energy evolve as the predominant company for the manufacturing and distribution of power protection products, alongside a dedicated distributor network in Europe, Middle East and Africa.



ISO 9001–2008 For design, assembly, commissioning, testing and servicing


# Solutions to meet all Emergency Lighting Applications

The PowerPro EL ranges are Static Inverter Systems designed specifically for emergency lighting applications according to European BS EN50171, EN50272, BS 5266 and ICEL 1009.

A highly versatile range, not only providing capacity up to 300kVA but also a comprehensive bespoke range of AC/DC Central Battery Units with normally 24V, 48V and 110V options, allowing BPC to provide an all-inclusive selection of reliable and cost effective products to meet the most challenging of lighting applications.

# **Typical Applications**

- » Escape Route Lighting
- » Open Area Lighting
- » Sporting Grounds and Stadiums
- » Railway Stations
- » Ministry of Defence
- » Industrial Applications
- » Distribution Centres
- » Theatres
- » Cinemas
- » Public Buildings
- » Civil Buildings



BPC PowerPro EL300DSP Emergency Lighting Inverter range available from 500VA to 300kVA with BSI Kitemark is now approved with UAE Civil Defence.

BSI Kitemark provides assurance that samples are regularly subjected to rigorous, independent testing to ensure that they comply with stringent standards for quality, safety, product performance and reliability. The Kitemark is therefore BPC's commitment towards maintaining the highest possible standards.



PowerPro EL Range & Features

## EL300DSP Series - 3/3

High performance three phase input & output Static Inverters ranging from 10kVA to 160kVA.





## **EL300DSP Features**

- True sinewave & PWM microprocessor controlled technology
- Recharge batteries up to 80% within 12 hours
- FAR Controls including 48 Vdc supply for Fire Alarm Panel
- Selectable Non-Maintained / Maintained Mode with external Control (if external contactor fitted)
- External phase failure connection (if external contactor fitted)
- External Test Facility included
- Unique inverter design to suit high inrush lighting loads
- User selectable Inverter or Changeover Mode
- LCD panel providing accurate detailed information about load, batteries and inverter with advanced diagnostics
- RS232 and dry contacts for communication and remote monitoring





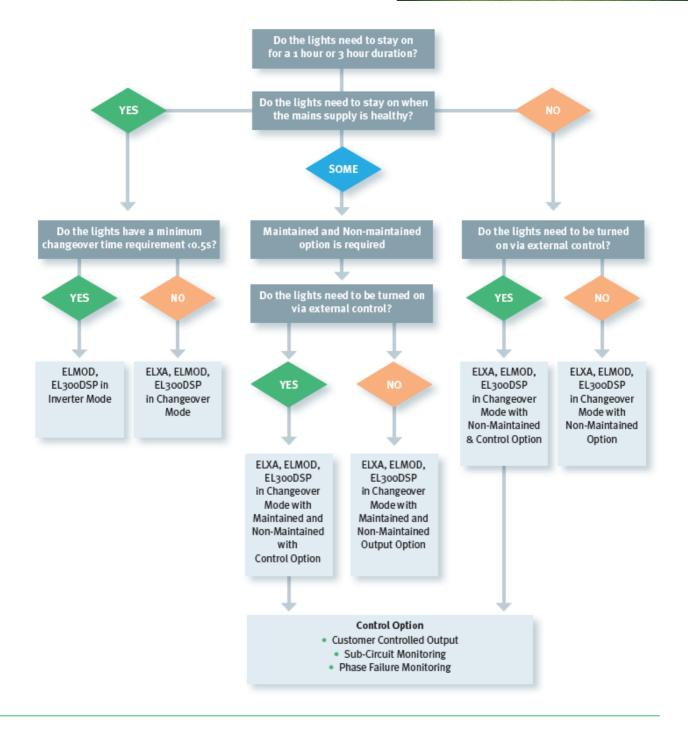
# **PowerPro EL**

# Considerations

Choosing the right Static Inverter to support your Emergency Lighting System will depend on a number of key factors; it is key to ensure the right system is provided for the right type of installation and this can depend on a variety of considerations.

Below is a quick guide to understanding your requirements.





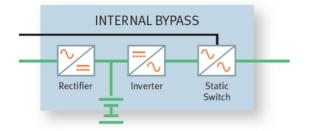


## **PowerPro EL**

## System Operation Descriptions

### **MAINTANED OUTPUT**

Static Inverter provides continuous power to the emergency luminaires during normal operation and during power failure.

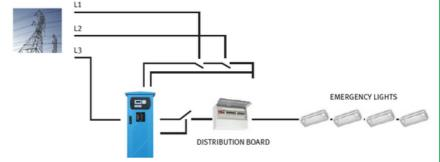


## PHASE FAILURE MONITORING

• During normal operation emergency lights non-maintained

• Emergency lights operate during mains failure

• Emergency lights operate if any other incoming phase fails



#### SUB-CIRCUIT MONITORING

• During normal operation emergency lights non-maintained

• Emergency lights operate during mains failure

• Emergency lights operate if any subcircuit breaker on non-emergency lighting trips

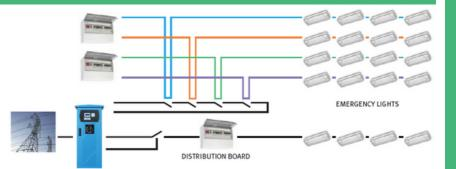
## CUSTOMER CONTROLLED OUTPUT

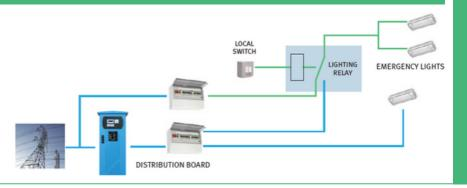
• During normal operation emergency lights switch maintained

• Emergency lights operate during mains failure

• Some lighting circuits left as maintained

• Emergency lights operate if local switch is OFF during mains failure

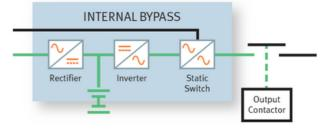




With multiple ways to control lights within an application, the below descriptions and drawings show the various ways the lighting load may be controlled.

#### **NON-MAINTANED OUTPUT**

Static Inverter output and emergency luminaires are off during normal operation. During power failure the Static Inverter output is activated and the luminaires turn on.





# PowerPro EL300DSP Three Phase Input & Output Static Inverter

Technical Specifications

MODEL	EL310DSP	EL320DSP	EL330DSP	EL340DSP	EL360DSP	EL380DSP	EL3100DSP	EL3120DSP	EL3160DSP
Power Rating VA / Watts	10/9	20/18	30/27	40/36	60/54	80/72	100/90	120/108	160/144
INPUT									
Nominal Voltage				380/40	0/415 Vac (3Ph +	N + PE)			
Voltage Range	±15%								
Power Factor	0.99 @ full load								
Harmonic Distortion	<5% @ 100% load								
Frequency Range	50 Hz ±5%								
OUTPUT									
Nominal Voltage				230 /	400 Vac (3Ph + N	I + PE)			
AC Voltage Regulation	±2%								
Frequency Range	±1%								
Power Factor	0.9								
Crest Factor	3:1								
Harmonic Distortion (Linear Load)	<3%								
Transfer Time	0.5secs								
Waveform	Sinewave								
Load Circuits	1								
Overload	120% continuous, 120 - 150% for 10mins, 150 - 180% for 1min								
Mode Operation	Changeover or Inverter selectable								
Maintained / Non-Maintained			Ma	intained (stan	dard) / Non-Maii	ntained (optio	onal)		
BATTERY									
Battery Type	VRLA AGM Sealed Lead Acid Maintenance Free Batteries / Nickel Cadmium Batteries / Planté Batteries								
Internal / External	1 or 3 hour internal								
End of Life to EN50171	Included								
Charge Battery to 80% within 12 hrs	Included								
Deep Discharge protection	Included								
DC Earth Leakage	Optional								
LIGHTING CONTROL INTERFACE									
External Mains Fail Test Connection	Included								
Non-Maintained Mode Connection**	Included								
FAR Connection **	Included								
External Phase Fail Connection **	Included								
24 Vdc Supply for External Contactor	Included								
KNX Interface	Optional								
Volt Free Contacts	9								
GENERAL									
Operating Temperature				0°C - 40°	C / <1000m abov	e sea level			
Operating Humidity				10 -	90% non-conder	nsing			
Acoustic Noise	<62 dB @ 1metre <62 dB @ 1metre <68 dB @ 1metre							re	
Protection Degree		-			IP20			-	
		400 x 815 x 1040 515 x 855 x 1440							
Dimensions (mm) WxDxH (Ex Batteries)	400 x 81	15 x 1040			515 x 855	x 1440			880 x 775 x 1900

\*\*only applicable if Non-Maintained Contactor Option fitted

Advanced Power Conversion Solutions

# PowerPro EL Range Options / Accessories

• Remote Alarm Panel – External panel for monitoring the Static Inverter

• Output Distribution – Internal distribution of the lighting circuits, standard in EL100XA, multiple outputs are optional

• Maintenance Bypass Panel – to provide flexibility during maintenance, service and/or repairs to the equipment. The bypass can ensure that the system is isolated from the critical load whilst work can be carried out.

• Phase Failure Monitoring – Factory fitted relays to ensure that the system monitors all three phases. Failure of any phase activates the emergency lights

• Sub-Circuit Monitoring – Factory fitted relays monitor external lighting circuits, if any of the external circuits fail the emergency lights are activated

• Lighting Control Interface – Allows communication via a node/module to the testing and monitoring systems

• Fire Alarm Monitoring – An alarm condition from the fire alarm panel will activate the emergency lights

• Night-Watchman Switch – Enables switching of the emergency lights from a remote location, fail safe in an emergency condition

• Light Switch Control Relay – Enables individual circuits to be controlled externally, fail safe in an emergency condition

• Timer Control – Solar dials or 24hr timers can be used to activate the non-maintained contactor

• Earth Fault Alarm – Monitoring of battery positive and negative for earth leakage

• Plinth – For sites that are using SWA cables, a plinth may be required to raise the unit off the floor and allow the cables to be easily installed.

15x Static Inverters and UPS Systems at the National Velodrome Stadium, Olympic Village









# Central Battery Units

Bespoke DC Systems - AC/DC

All BPC Central Battery Units (CBU) are bespoke designs with a range of standard features and benefits providing a robust solution to meet specific customer requirements, supplied in wall mounted and free standing cabinets with options for high ingress protection.

#### BATTERY

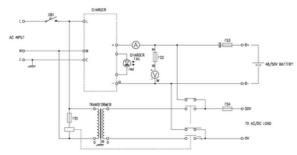
Any battery autonomy can be catered for, this will often be designed as a self-contained battery, housed in the base of the CBU. However, depending on runtime requirements, an external battery cabinet or open steel manufactured racks will be provided. Valve Regulated Sealed Lead Acid Maintenance Free 12 year design life or Nickel Cadmium 25 year design life options are available, meeting stringent emergency lighting demands.

#### **OPERATION**

All BPC Central Battery Units typically have three variations in design: a Non-Maintained System, Maintained System and Hold Off System. These designs can then be adapted to suit individual customer requirements.

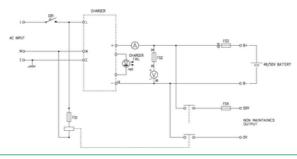
#### MAINTAINED

A Maintained CBU will provide an AC supply to the lights when the AC incoming power is healthy and in the event of a mains power failure at the CBU input the luminaires will be supplied with a DC Supply.



#### **NON-MAINTAINED**

A Non-Maintained CBU will provide a DC supply in the event of a mains power failure at the CBU Input.

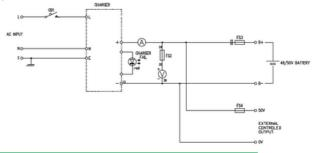




- » Bespoke designs
- » 12 / 24/ 36 / 48 / 50 / 110 / 220 Vdc output options
- » Low voltage cut out, 'Mains On' indicator
- » Automatic reset after using manual test button
- » Extensive range of Slave Luminaires available
- » Various back up runtimes to suit specifications
- » Ventilated mild steel cabinets
- » Options for self-contained battery compartments
- » Charge current ammeter fitted as standard
- » Maintained and Non-Maintained options available
- » Metering can include:
  - Battery / Charger fail alarm LED
  - AC fail alarm LED
- DIN72 analogue battery volt meter
- Volt free form C contact set for alarm annunciation to BMS

#### **HOLD OFF DESIGN**

This circuit is used when the lighting is externally controlled by hold off relays and a constant DC voltage is required to the circuit.



# Advanced Power Conversion Solutions

# The BPC Group

BPC is an international company operating for 20 years globally, with partners and distributors located around the world.

These regions include:

#### **EUROPE**

UK, France, Germany, Gibraltar, Ireland, Netherlands, Malta, Norway, Portugal. MIDDLE EAST

Bahrain, Jordan, Kuwait, KSA, Lebanon, Oman, Qatar, UAE, Yemen.

#### **AFRICA**

Burkina Faso, Democratic Republic of the Congo, Egypt, Ethiopia, Kenya, Ghana, Libya, Nigeria, Rwanda, Sierra Leone, Sudan, Tanzania, Uganda, Zambia.

#### **FAR EAST & ASIA**

India, Pakistan, Sri Lanka.

To ensure a high level of pre and post-sales support is offered, BPC work closely with distributors, providing key commercial and technical training whilst providing competitive costing structures tailored to specific region markets, ensuring the most suitable BPC products are offered. We pride ourselves on long standing relationships with our partners which is reflected in the ongoing support provided locally.

