

PowerPro[™] EL Ranges Single & Three Phase Options EL100XA / EL100 / EL200 / EL300DSP / CBU

- >> EN50171
- >> Lighting
- >> Reliable



The PowerPro EL Ranges are Static Inverter Systems designed specifically for emergency lighting applications according to European BS EN50171 specification.

A highly versatile range, not only providing capacity up to 16okVA but also a comprehensive bespoke range of AC/DC Central Battery Units with nominally 24V, 48V, 50V and 11oV options, allowing BPC to provide an all-inclusive selection of reliable and cost effective products to meet the most challenging of lighting applications.

- >> Escape route lighting
- >> Open area lighting
- >>> High risk task area lighting





PowerPro EL Range & Features

EL100XA SERIES - 1/1

A compact series of single phase input & output Static Inverters ranging from 500VA to 3kVA.

EL100 SERIES - 1/1

High performance single phase input & output Static Inverters ranging from 4kVA to 12kVA.



EL100XA Features

- True sinewave & PWM microprocessor controlled technology
- · System and battery test function
- DC short circuit protection
- Recharge batteries up to 80% within 12 hours
- · Fast changeover to Battery Mode
- Built-in distribution panel (6x standard)
- LCD panel providing accurate detailed information about load, batteries, system diagnostics & audible alarm
- RS232 and dry contacts for communication and remote monitoring
- Internal battery compartment
- Reduced mean time to repair (MTTR) due to modular design



EL200 SERIES - 3/1

High performance three phase input & single phase output Static Inverters ranging from 10kVA to 20kVA.

EL300DSP SERIES - 3/3

High performance three phase input & output Static Inverters ranging from 10kVA to 160kVA.



EL100 / EL200 / EL300DSP Features

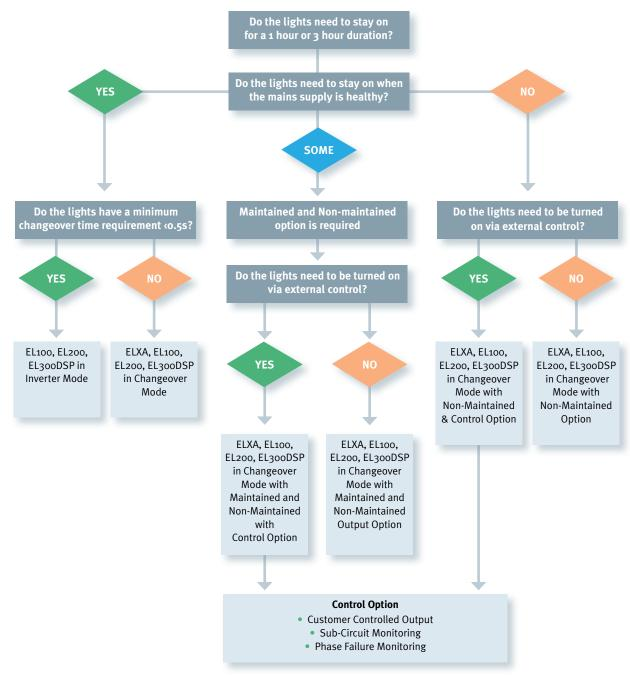
- True sinewave & PWM microprocessor controlled technology
- Recharge batteries up to 80% within 12 hours
- FAR Controls including 48 Vdc supply for Fire Alarm Panel
- Selectable Non-Maintained / Maintained Mode with external Control (if external contactor fitted)
- External phase failure connection (if external contactor fitted)
- External Test Facility included
- Unique inverter design to suit high inrush lighting loads
- User selectable Inverter or Changeover Mode
- LCD panel providing accurate detailed information about load, batteries and inverter with advanced diagnostics
- RS232 and dry contacts for communication and remote monitoring



PowerPro EL Considerations

Choosing the right Static Inverter to support your Emergency Lighting System will depend on a number of key factors; it is key to ensure the right system is provided for the right type of installation and this can depend on a variety of considerations. Below is a quick guide to understanding your requirements.



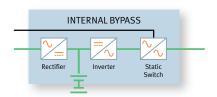


PowerPro EL System Operation Descriptions

With multiple ways to control lights within an application, the below descriptions and drawings show the various ways the lighting load may be controlled.

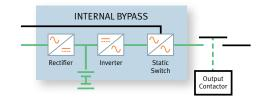
MAINTAINED OUTPUT

Static Inverter provides continuous power to the emergency luminaires during normal operation and during power failure.



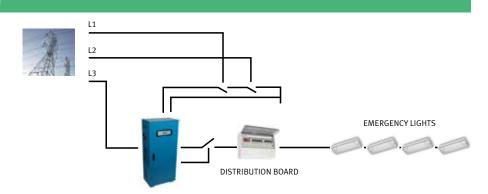
NON-MAINTAINED OUTPUT

Static Inverter output and emergency luminaires are off during normal operation. During power failure the Static Inverter output is activated and the luminaires turn on.



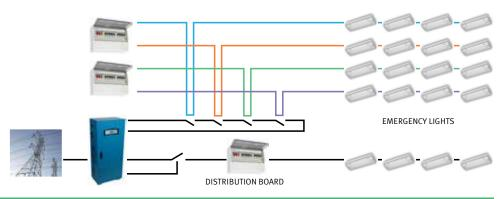
PHASE FAILURE MONITORING

- During normal operation emergency lights nonmaintained
- Emergency lights operate during mains failure
- Emergency lights operate if any other incoming phase fails



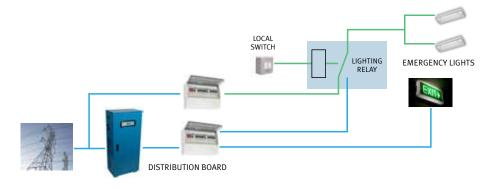
SUB-CIRCUIT MONITORING

- During normal operation emergency lights nonmaintained
- Emergency lights operate during mains failure
- Emergency lights operate if any sub-circuit breaker on non-emergency lighting trips



CUSTOMER CONTROLLED OUTPUT

- During normal operation emergency lights switch maintained
- Emergency lights operate during mains failure
- Some lighting circuits left as maintained
- Emergency lights operate if local switch is OFF during mains failure





PowerPro EL200 Three Phase Input & Single Phase Output Static Inverter Technical Specification



MODEL	EL 210	EL 215	EL 220
Power Rating kVA / kW	10 / 7	15 / 10.5	20 / 14
INPUT			
Nominal Voltage	400 Vac (3Ph + N + PE)		
Voltage Range	±15%		
Frequency Range	50 Hz ±5%		
OUTPUT			
Nominal Voltage	230 Vac (1Ph + N + PE)		
AC Voltage Regulation	±1%		
Frequency Range	±1%		
Power Factor	0.7		
Crest Factor	3:1		
Harmonic Distortion (Linear Load)	⟨3%		
Transfer Time	<0.5secs		
Waveform	Sinewave		
Load Circuits	1		
Overload	120% continuous, 120 - 150% for 10mins, 150 - 180% for 1min		
Mode Operation	Changeover or Inverter selectable		
Maintained / Non-Maintained	Maintained (standard) / Non-Maintained (optional)		
BATTERY			
Battery Type	VRLA AGM Sealed Lead Acid Maintenance Free Batteries / Nickel Cadmium Batteries / Planté Batteries		
Internal / External	1 or 3 hour external		
End of Life to En50171	Included		
Charge Battery to 80% within 12 hours	Included		
Deep Discharge Protection	Included		
DC Earth Leakage	Optional		
LIGHTING CONTROL INTERFACE			
External Mains Fail Test Connection	Included		
Non-Maintained Mode Connection**	Included		
FAR Connection **	Included		
External Phase Fail Connection **	Included		
24 Vdc Supply for External Contactor	Included		
KNX Interface	Optional		
Volt Free Contacts	2		
GENERAL			
Operating Temperature	o°C - 40°C / <1000m above sea level		
Operating Humidity	10 - 90% non-condensing		
Acoustic Noise	√60 dB @ 1 metre		
Protection Degree	IP41		
Dimensions (mm) WxDxH (Excluding Batteries)	545 x 730 x 1250		
Net Weight (kgs) (Excluding Batteries)	250		

^{**}only applicable if Non-Maintained option fitted



PowerPro EL Range Options / Accessories

- Remote Alarm Panel External panel for monitoring the Static Inverter
- Output Distribution Internal distribution of the lighting circuits, standard in EL100XA & EL100, multiple outputs are optional
- Maintenance Bypass Panel to provide flexibility during maintenance, service and/or repairs to the equipment.
 The bypass can ensure that the system is isolated from the critical load whilst work can be carried out.
- Phase Failure Monitoring Factory fitted relays to ensure that the system monitors all three phases. Failure of any phase activates the emergency lights
- Sub-Circuit Monitoring Factory fitted relays monitor external lighting circuits, if any of the external circuits fail the emergency lights are activated
- Lighting Control Interface Allows communication via a node/module to the testing and monitoring systems
- **Fire Alarm Monitoring** An alarm condition from the fire alarm panel will activate the emergency lights
- Night-Watchman Switch Enables switching of the emergency lights from a remote location, fail safe in an emergency condition
- Light Switch Control Relay Enables individual circuits to be controlled externally, fail safe in an emergency condition
- Timer Control Solar dials or 24hr timers can be used to activate the non-maintained contactor
- Earth Fault Alarm Monitoring of battery positive and negative for earth leakage
- Plinth For sites that are using SWA cables, a plinth may be required to raise the unit off the floor and allow the cables to be easily installed.





15x Static Inverters and UPS Systems at the National Velodrome Stadium, Olympic Village



Advanced Power Conversion Solutions

The BPC Group

BPC is an international company operating for 20 years globally, with partners and distributors located around the world.

These regions include:

EUROPE

UK, France, Germany, Gibralta, Ireland, Netherlands, Malta, Norway, Portugal.

MIDDLE EAST

Bahrain, Jordan, Kuwait, KSA, Lebanon, Oman, Qatar, UAE, Yemen.


AFRICA

Burkina Faso, Democratic Republic of the Congo, Egypt, Ethiopia, Kenya, Ghana, Libya, Nigeria, Rwanda, Sierra Leone, Sudan, Tanzania, Uganda, Zambia.

FAR EAST & ASIA

India, Pakistan, Sri Lanka.

To ensure a high level of pre and post-sales support is offered, BPC work closely with distributors, providing key commercial and technical training whilst providing competitive costing structures tailored to specific region markets, ensuring the most suitable BPC products are offered. We pride ourselves on long standing relationships with our partners which is reflected in the ongoing support provided locally.



The British Power Conversion Company

Authorised Distributor